

ForLease

# 1685 TIDE COURT

WOODLAND, CA

±100,800 SF - AVAILABLE DISTRIBUTION SPACE




WOODLAND • CALIFORNIA

### PROPERTY HIGHLIGHTS

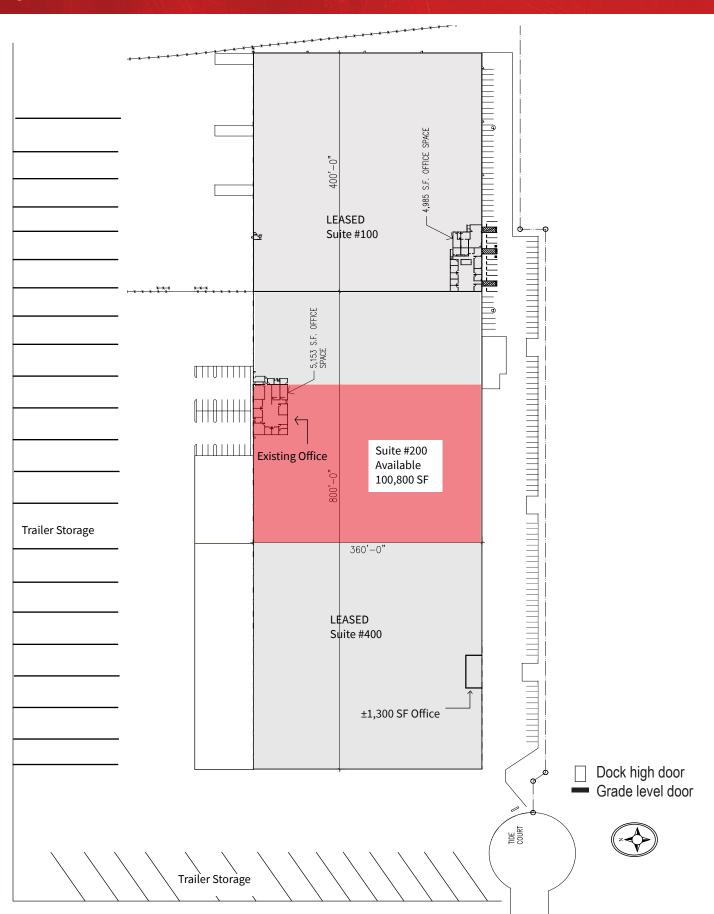


- ±100,800 SF Total Available
- Exisiting Office
- 40'x50' Column Spacing
- Nine (9'x10') Dock High Doors Equipped with Pit Levelers and Lights (Dock Levelers are Kelley Model M638K S #A021651) with 30,000 lb Capacity
- 1,000 amp 277/480 Volt Electrical Service
- T-5 Motion Sensors
- ±24'-±29' Clear Height
- Excellent Trailer Storage
- .33 GPM / 3,000 SF Density Sprinklers
- Skylights
- 70-foot Concrete Dock Apron
- Exterior LED Lighting Around Entire Site
- Fenced & Secured Site Including a Security Checkpoint Station
- Metal Roof with R-19 Insulation
- Easy Access to Interstate 5

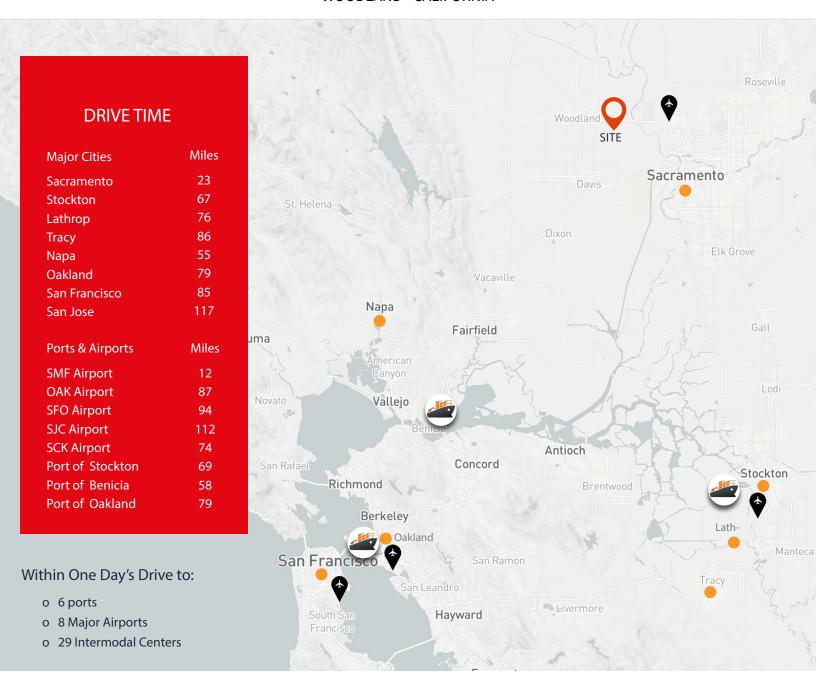


WOODLAND • CALIFORNIA

### SITE PLAN



WOODLAND • CALIFORNIA



### **CONTACT**

Mike Zimmerman, SIOR Managing Director mike.zimmerman@jll.com RE License # 01514055

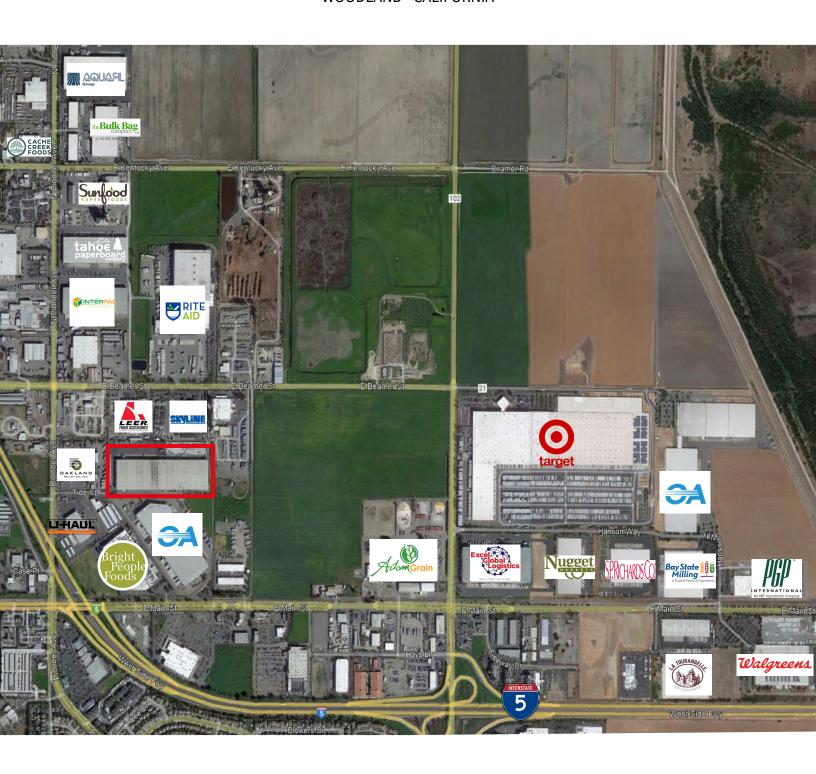
Sean Merold, SIOR Managing Director sean.merold@jll.com RE License # 01803204

tel +1 916 491 4312

tel +1 916 491 4313



WOODLAND • CALIFORNIA



### CONTACT

Mike Zimmerman, SIOR Managing Director mike.zimmerman@jll.com RE License # 01514055

Sean Merold, SIOR Managing Director sean.merold@jll.com RE License # 01803204

tel +1 916 491 4312

tel +1 916 491 4313

